

PERFORMANCE HIGHLIGHTS 9MFY20

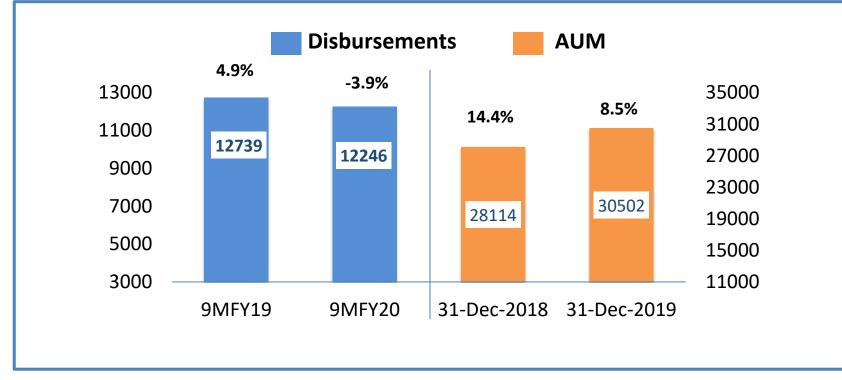


SUNDARAM FINANCE Enduring values. New age thinking.



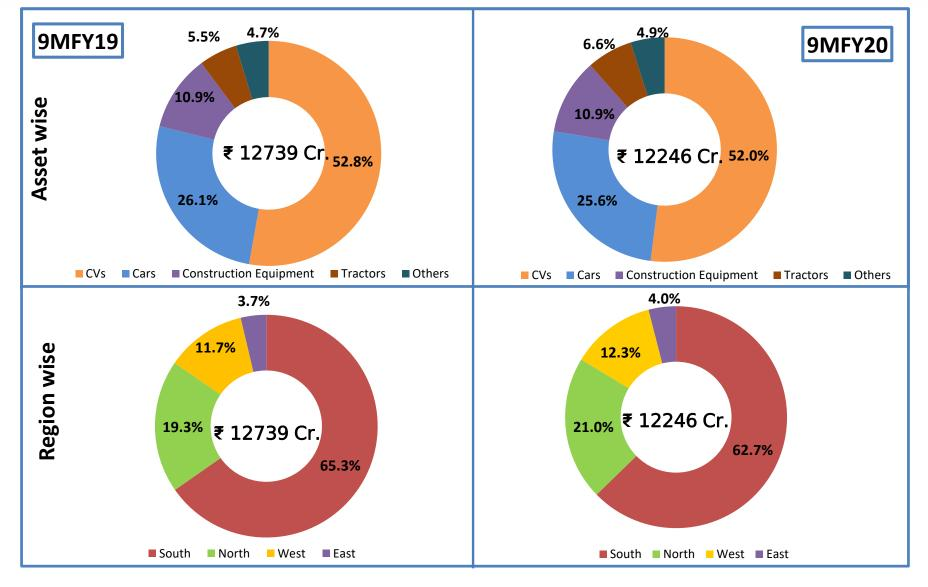
Disbursements and AUM

₹ in Crore % Growth

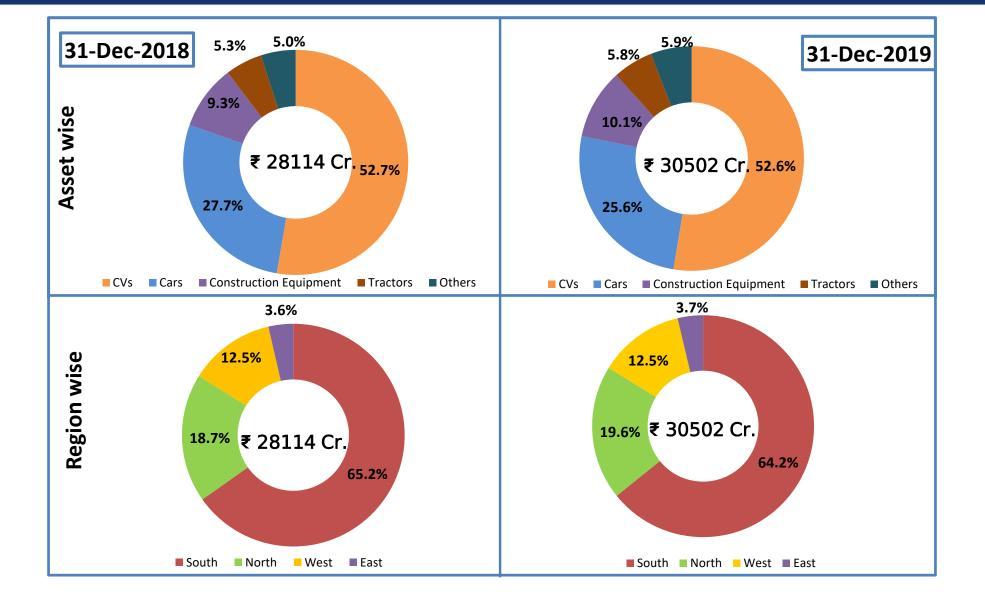


AUM - Assets Under Management

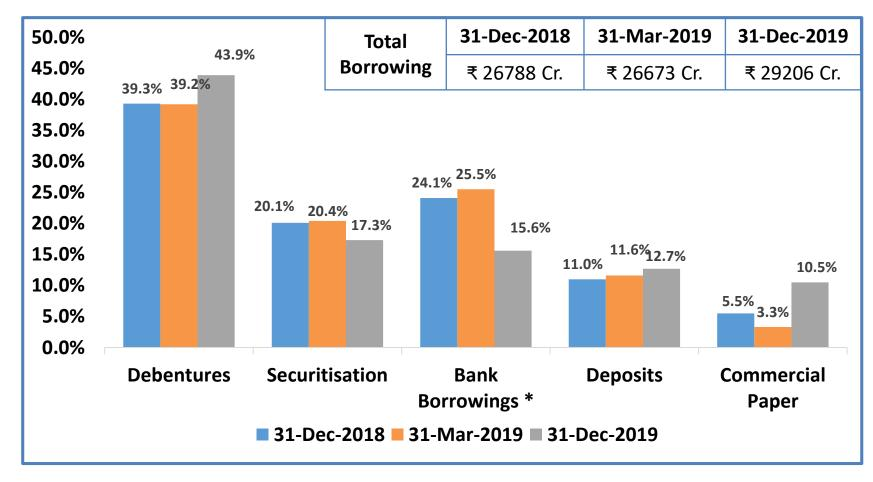
Disbursements



AUM



Funding Mix



* Includes a) Term loans b) Commercial Papers and demand loans availed from the limits.

Profit & Loss Statement

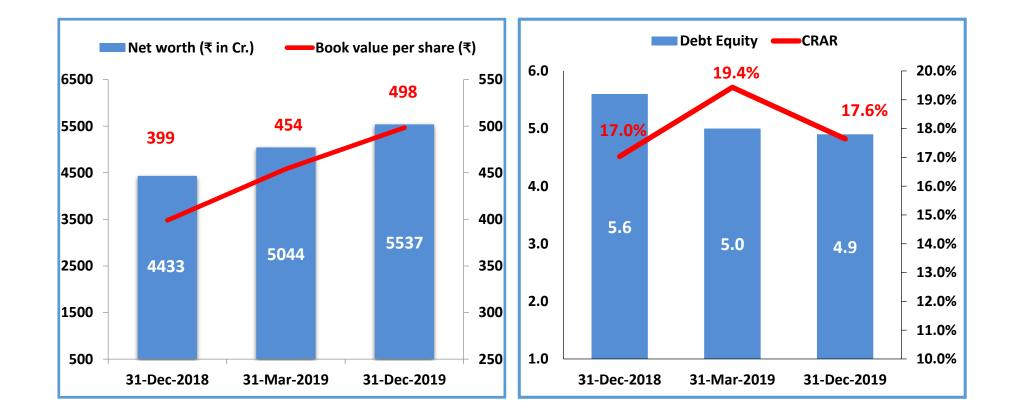
F	Y19	Particulars	9MFY20	9MFY19	
3	285.98	Revenue From Operations	2873.14	2411.51	
	20.56	Other Income	73.23	13.13	
3306.54 Total Revenue		Total Revenue	2946.37	2424.64	
1	.766.47	Finance cost	1556.39	1288.91	
	537.45	Operating expenses	439.72	399.29	
	107.33	Impairment on financial instruments	170.70	64.72	
		Profit Before Tax and exceptional item	779.55	671.72	
	592.43	Exceptional Item	-	-	
	361.40	Тах	186.50	220.17	
1	126.31	Profit After Tax and exceptional item	593.06	451.56	
	2.78Other Comprehensive Income (net of taxes)		58.52	1.04	
1	129.09	Total Comprehensive Income for the period year	651.58	452.59	
1. Rev 2. Oth 3. Exc The 4. Cor	 Revenue from Operations is net of depreciation on Operating lease. Other income for 9MFY20 includes ₹ 60.05 Cr. towards profit on sale of shares in Sundaram Finance Holdings Limited(SFHL). 				

5. The company has declared Interim dividend of \neq 10 per share (100%) for the financial year ending 31st March 2020.

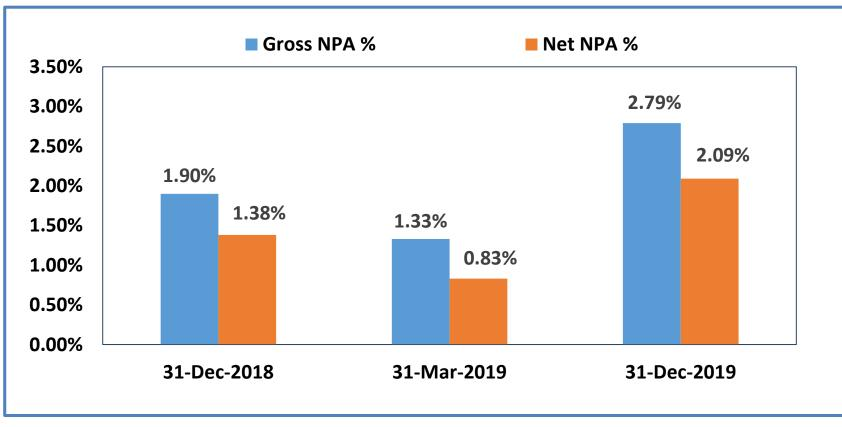
Balance Sheet

31-Mar-2019 Particulars	31-Dec-2019	31-Dec-2018
EQUITY AND LIABILITIES		
25530.90 Financial Liabilities	27811.21	25143.17
74.46 Non Financial Liabilities	64.50	63.25
5043.81Equity	5536.94	4433.06
30649.18 Total - EQUITY AND LIABILITIES	33412.65	29639.48
ASSETS		
30081.43 Financial Assets	32775.47	29119.06
567.74Non Financial Assets	637.18	520.42
30649.18 Total – ASSETS	33412.65	29639.48

Key Ratios

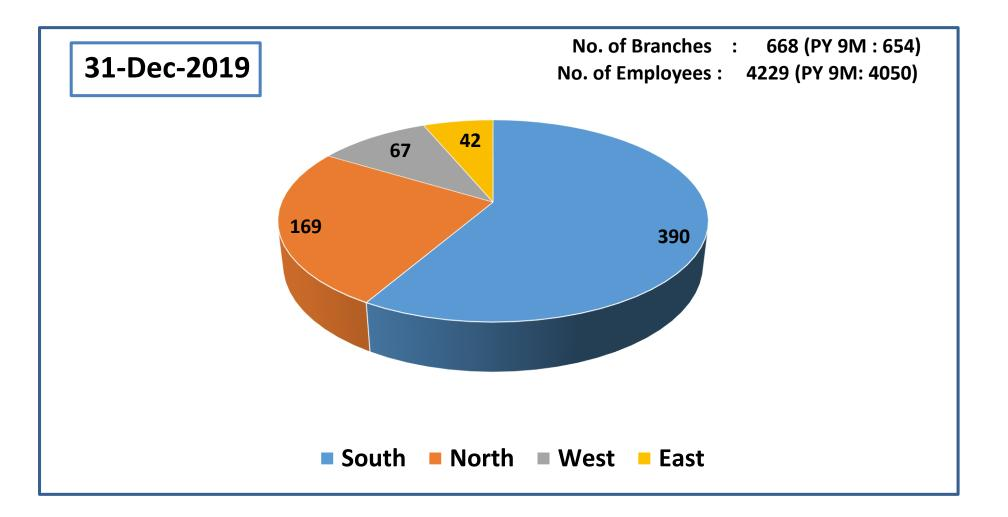


Portfolio Quality



Gross & Net NPA corresponds to stage 3 assets, calculated as per Expected Credit Loss model under Ind AS.

Branch Network



Subsidiaries, Joint Ventures & Associates

Subsidiaries

Sundaram Home Finance Limited

Sundaram Finance Holdings Limited

Sundaram Asset Management Company Limited

Sundaram Asset Management Singapore Pte. Limited

Sundaram Trustee Company Limited

Sundaram Fund Services Limited (erstwhile Sundaram BNP Paribas Fund Services Limited)

Sundaram Business Services Limited

LGF Services Limited

Sundaram Alternate Assets Limited

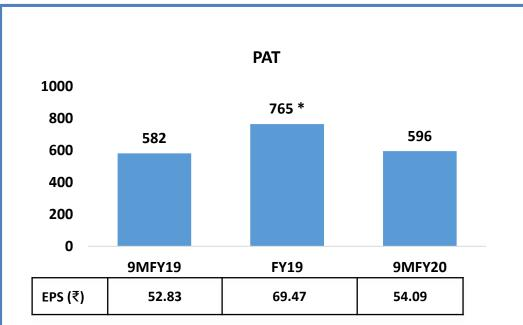
Sundaram Finance Employee Welfare Trust

Joint Venture

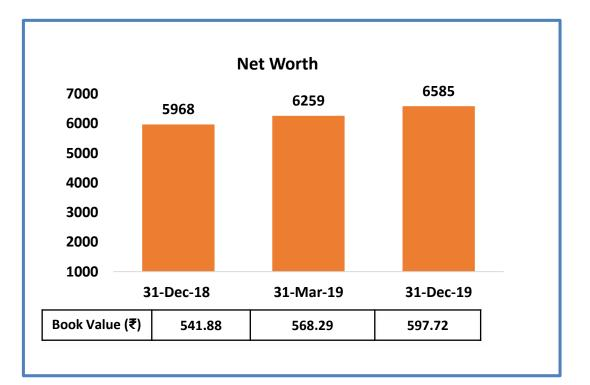
Royal Sundaram General Insurance Co. Limited

Associates (SFHL) Axles India Limited Turbo Energy Private Limited Transenergy Limited Sundaram Dynacast Private Limited Sundaram Hydraulics Limited Flometallic India Private Limited Dunes Oman LLC (FZC)

Consolidated Results



* Excludes Exceptional item (sale of stake in Royal Sundaram General Insurance Co. Limited (RSGI) to Ageas Insurance International N.V ,The Netherlands in Feb 2019).





Sundaram Home Finance

FY19	Particulars	9MFY20	9MFY19
2449	Disbursements	1723	1822
69%	-Housing	69%	68%
31%	31% -Non-Housing		32%
9064	AUM	9507	8866
70%	-Housing	70%	69%
30%	-Non-Housing	30%	31%
146	PAT	136	120
14.37	EPS (₹)	*17.94	*15.77
1252	Net worth	1330	1226
123.66	123.66 Book Value (₹)		121.09
2.95%	Gross NPA #	3.97%	3.71%
0.93%	Net NPA	2.02%	1.41%
23.50%	CAR #	22.4%	22.5%
115	115 Branches		116
755	755 Employees		767

* annualised

as per prudential norms.

Royal Sundaram

FY19	Particulars	9MFY20	9MFY19
3196	Gross Written Premium	2813	2458
113	PAT	* (12)	80
1102	Net worth	1085	1058
108.1%	Combined Operating Ratio	113.6%	108.1%
2105	Employees	2331	2092

* For the nine months ended 31st Dec 2019, the company has provided ₹ 64.12 Cr. (net of tax) towards impairment in respect of exposure to DHFL.

₹	in	Cr.	

FY19	Particulars	9MFY20	9MFY19
35656	Average AUM	36222	36032
22603	-Equity	24581	22503
13053	-Debt	11641	13529
29	РАТ	22	18
198	Net worth	203	187
354	Employees	364	361
11,87,512	Retail Investors	10,57,470	11,79,781

Disclaimer

This document is for information purposes only and is not and does not form part of an invitation/ offer / advertisement / advise to purchase or sell any securities of the Company.

The materials and information contained in the document are prepared by the Company and are correct and accurate, to the best of our knowledge. No information contained herein has been independently verified by anyone else or approved by any regulatory authorities. No warranty is given as to their accuracy and the company does not accept any responsibility and shall not be liable for any direct or indirect loss caused, arising from and/or use of this document.

Forward-looking statements, if any, are subject to risks, uncertainties and assumptions that could cause actual results to differ materially from those contemplated by the relevant statement.

The contents of the website are subject to changes and reviews from time to time without notice. By accessing the site, you are deemed to accept the disclaimer clause.

Shri M Ramaswamy Chief Financial Officer Sundaram Finance Limited 21, Patullos Road Chennai – 600002 Phone(D) : 044 – 28881341 Mail : <u>m.ramaswamy@sundaramfinance.in</u> Shri P Viswanathan Secretary & Compliance Officer Sundaram Finance Limited 21, Patullos Road Chennai – 600002 Phone(D) : 044 – 28881207 Mail : pv@sundaramfinance.in