

#### PERFORMANCE HIGHLIGHTS H1FY20



**SUNDARAM FINANCE** Enduring values. New age thinking.



## Highlights

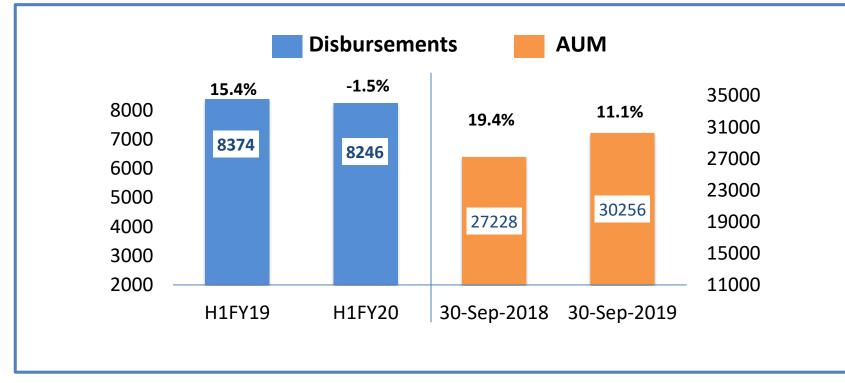


Sundaram Finance Limited (SFL) acquired 49% stake in Sundaram Fund Services Limited (erstwhile Sundaram BNP Paribas Fund Services Limited) and 49.9% stake in Sundaram BNP Paribas Home Finance Limited on 31st July 2019 and 30th September 2019 respectively, making them 100% subsidiaries of SFL.

SFL has elected to exercise the option of a lower tax rate provided under section 115 BBA of the Income Tax Act, 1961, as introduced by the taxation laws (Amendment) Ordinance, 2019 dated 20th September 2019. Accordingly, SFL has recognised provision for Income tax for the half year ended 30th September 2019 and remeasured its deferred tax Assets/Liabilities.

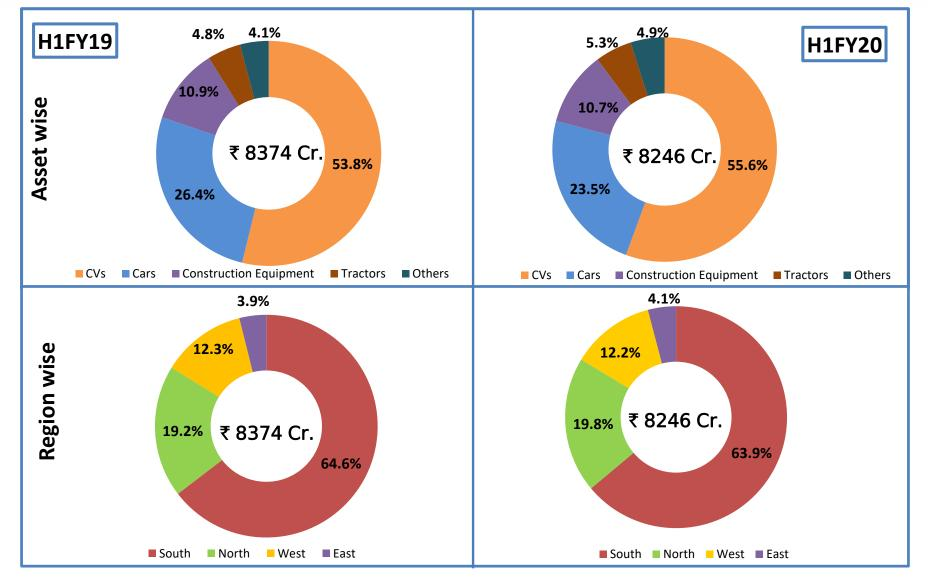
### **Disbursements and AUM**

₹ in Crore % Growth

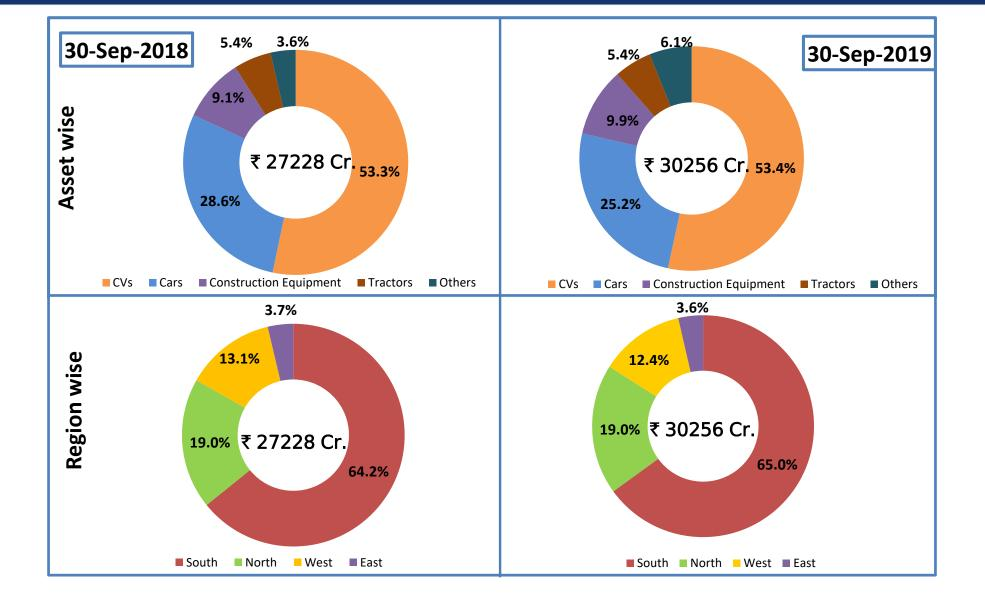


AUM - Assets Under Management

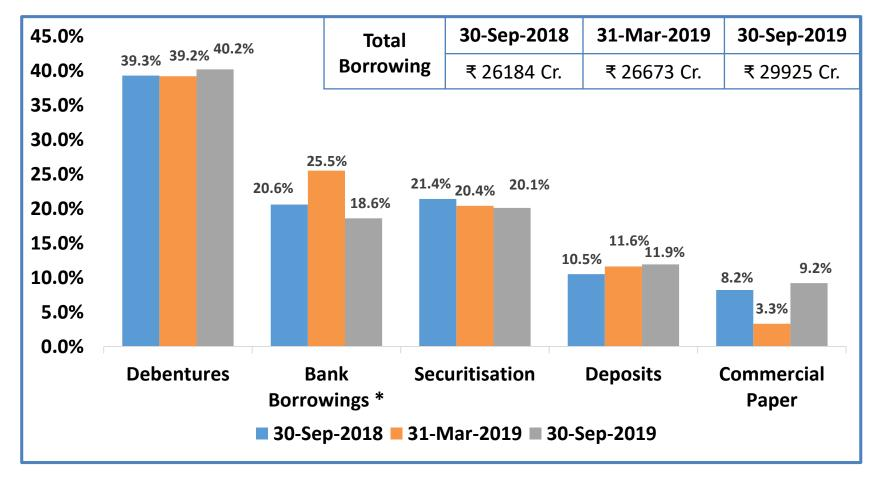
### **Disbursements**



#### AUM



# **Funding Mix**



\* Includes a) Term loans b) Commercial Papers and demand loans availed from the limits.

## **Profit & Loss Statement**

FY19	Particulars	H1FY20	H1FY19
3285.98	Revenue From Operations	1906.77	1563.16
20.56	Other Income	67.32	7.56
3306.54	Total Revenue	1974.09	1570.72
1766.47F	Finance cost	1023.01	818.23
537.47	Operating expenses	293.59	265.12
107.331	mpairment on financial instruments	98.93	42.88
895.27 I	895.27 Profit Before Tax and exceptional item		444.49
592.44	Exceptional Item	-	-
361.40	Гах	132.04	149.45
1126.31	Profit After Tax and exceptional item	426.52	295.04
2.77	Other Comprehensive Income (net of taxes)	1.99	(4.15)
1129.08	Total Comprehensive Income for the period year	428.51	290.89

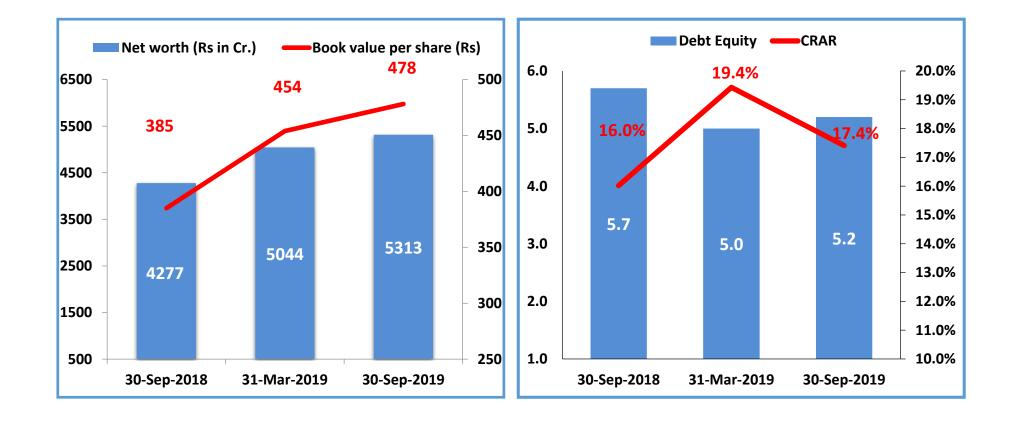
Exceptional item represents, sale of stake in Royal Sundaram General Insurance Co. Limited (RSGI) to Ageas Insurance International N.V ,The Netherlands in Feb'19.

Other income for H1FY20 includes ₹60.05 Cr. towards profit on sale of shares in Sundaram Finance Holdings Limited(SFHL).

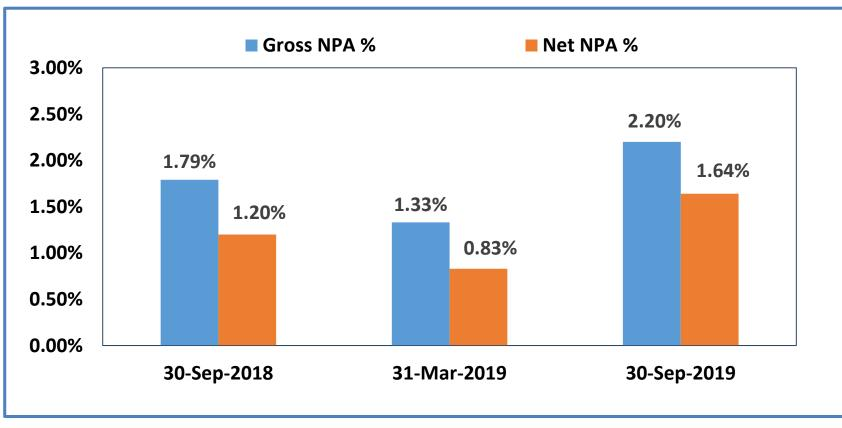
## **Balance Sheet**

31-Mar-2019	Particulars	30-Sep-2019	30-Sep-2018
	EQUITY AND LIABILITIES		
25530.90	Financial Liabilities	28101.61	24736.67
74.46	Non Financial Liabilities	143.76	65.48
5043.81	Equity	5313.14	4277.42
30649.17	Total - EQUITY AND LIABILITIES	33558.51	29079.57
	ASSETS		
30079.48	Financial Assets	32885.15	28608.10
569.69	Non Financial Assets	673.36	471.47
30649.17	Total – ASSETS	33558.51	29079.57

### **Key Ratios**

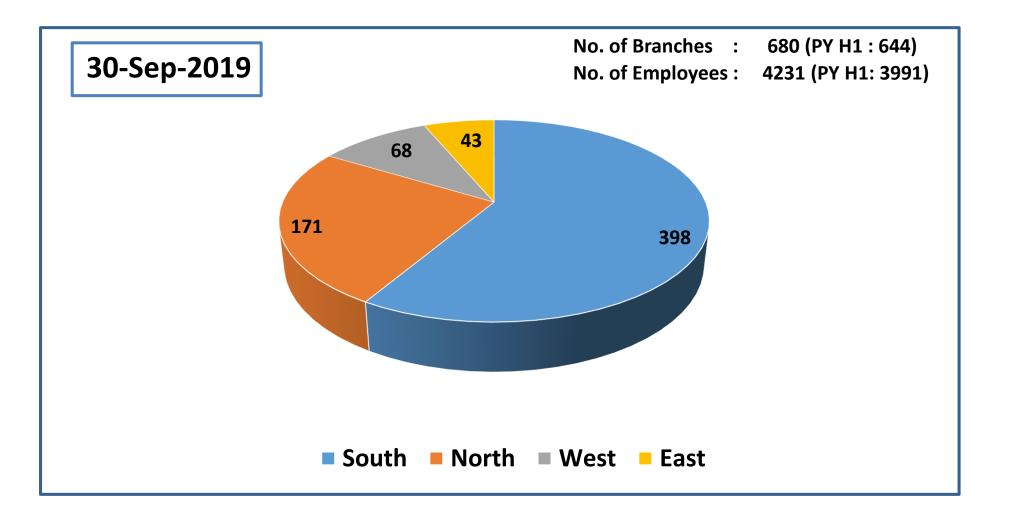


# **Portfolio Quality**



Gross & Net NPA corresponds to stage 3 assets, calculated as per Expected Credit Loss model under Ind AS.

## **Branch Network**



#### Subsidiaries, Joint Ventures & Associates

#### **Subsidiaries**

Sundaram BNP Paribas Home Finance Limited

Sundaram Finance Holdings Limited

Sundaram Asset Management Company Limited

Sundaram Asset Management Singapore Pte. Limited

Sundaram Trustee Company Limited

Sundaram Fund Services Limited

(erstwhile Sundaram BNP Paribas Fund Services Limited)

Sundaram Business Services Limited

LGF Services Limited

Sundaram Alternate Assets Limited

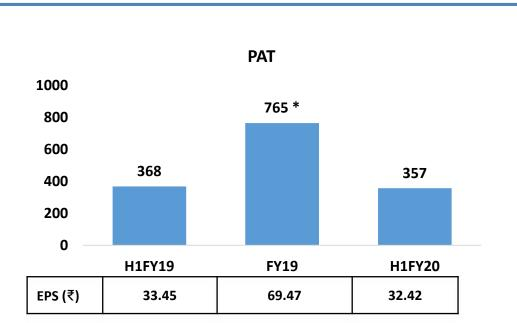
#### **Joint Venture**

Royal Sundaram General Insurance Co. Limited

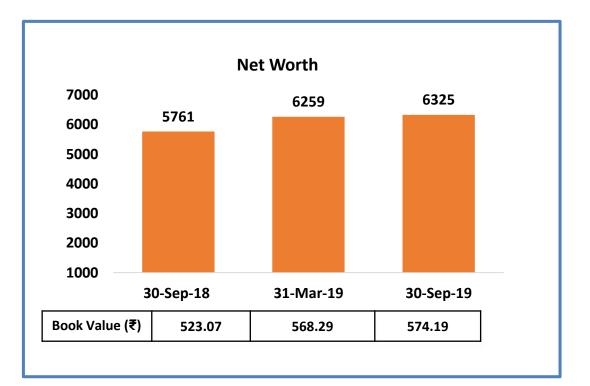
#### **Associates (SFHL)**

Axles India Limited Turbo Energy Private Limited Transenergy Limited Sundaram Dynacast Private Limited Sundaram Hydraulics Limited Flometallic India Private Limited Dunes Oman LLC (FZC)

### **Consolidated Results**



\* Excludes Exceptional item (sale of stake in Royal Sundaram General Insurance Co. Limited (RSGI) to Ageas Insurance International N.V ,The Netherlands in Feb'19).



#### ₹ in Crore

## **Sundaram BNP Paribas Home Finance**

₹ in Cr.

FY19	Particulars	H1FY20	H1FY19
2449	Disbursements	1187	1241
69%	-Housing	68%	66%
31%	-Non-Housing	32%	34%
9064	AUM	9090	8761
70%	-Housing	70%	69%
30%	-Non-Housing	30%	31%
146	PAT	95	82
14.37	EPS (₹)	18.75	16.19
1252	Net worth	1289	1188
123.66	Book Value (₹)	127.33	117.35
2.95%	Gross NPA #	3.14%	3.84%
0.93%	Net NPA	1.14%	1.79%
23.50%	CAR #	21.03%	22.57%
115	Branches	115	115
755	Employees	785	759

# as per prudential norms.

#### **Royal Sundaram**

FY19	Particulars	H1FY20	H1FY19
3196	Gross Written Premium	1821	1748
113	PAT	* (16)	47
1102	Net worth	1115	974
108.1%	Combined Operating Ratio	112.9%	105.8%
2105	Employees	2265	2046

\* For the half year ended 30<sup>th</sup> Sep 2019, the company has provided ₹ 48.31 Cr. towards impairment in respect of exposure to DHFL.

₹	in	Cr.	

FY19	Particulars	H1FY20	H1FY19
34,111	Average AUM	33,588	35,515
21,058	-Equity	21,953	21,373
13,053	-Debt	11,635	14,142
29	РАТ	8	12
198	Net worth	188	181
354	Employees	368	332
11,87,512	Retail Investors	11,70,996	11,61,692

## Disclaimer

This document is for information purposes only and is not and does not form part of an invitation/ offer / advertisement / advise to purchase or sell any securities of the Company.

The materials and information contained in the document are prepared by the Company and are correct and accurate, to the best of our knowledge. No information contained herein has been independently verified by anyone else or approved by any regulatory authorities. No warranty is given as to their accuracy and the company does not accept any responsibility and shall not be liable for any direct or indirect loss caused, arising from and/or use of this document.

Forward-looking statements, if any, are subject to risks, uncertainties and assumptions that could cause actual results to differ materially from those contemplated by the relevant statement.

The contents of the website are subject to changes and reviews from time to time without notice. By accessing the site, you are deemed to accept the disclaimer clause.

Shri M Ramaswamy Chief Financial Officer Sundaram Finance Limited 21, Patullos Road Chennai – 600002 Phone(D) : 044 – 28881341 Mail : <u>m.ramaswamy@sundaramfinance.in</u> Shri P Viswanathan Secretary & Compliance Officer Sundaram Finance Limited 21, Patullos Road Chennai – 600002 Phone(D) : 044 – 28881207 Mail : pv@sundaramfinance.in